



Rick & Steve Sampedro Illustrated by Cristiano Lissoni







Dear reader,

In this story a baby whale strands on the beach at Didgery Bay. Rawiri comes and helps the whale to get back into the sea and swim to his mother. He also helps you to say some new things in English!

Now you can:

- use the simple past;
- give instructions;
- say what you must and need to do.

There are lots of other Helbling Young Readers: www.helblingyoungreaders.com

Happy reading!





Lost on the Coast





to swim

whale





to navigate

dirty





stranded

oil spill





to touch

beach



When you see me do the activity.

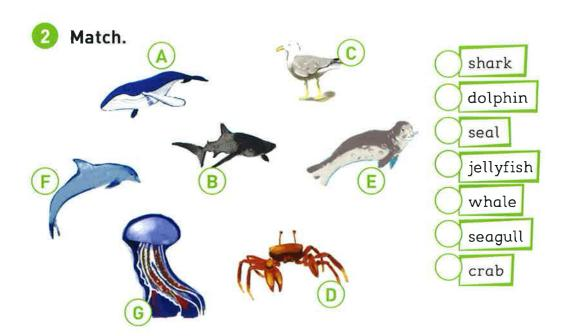


Play Station 1





- Listen and put into order.
- A One of my favourite hobbies is sailing.
- B I live in New Zealand in a little village on the coast.
 - C My favourite subjects at school are science and ICT.
 - D I love to read about animals and the sea.
- () E Hi, my name is Rawiri.
- 🕦 F Sometimes we also see whales.
- () G I love sports, especially swimming and windsurfing.
- H At the weekend, I go sailing with my dad and some friends to see dolphins.





What are the names of the animals in your language? Tell a friend.

in State of the st



Rawiri is afraid of some sea animals. Listen and tick () or .

A TO	B (2) (2)	C (2) (3)	
E (2) (2)	F (3) (3)	G 🙄 😯	

~	
1	

Write.


Rawiri is afraid of,
and
He likes,
and

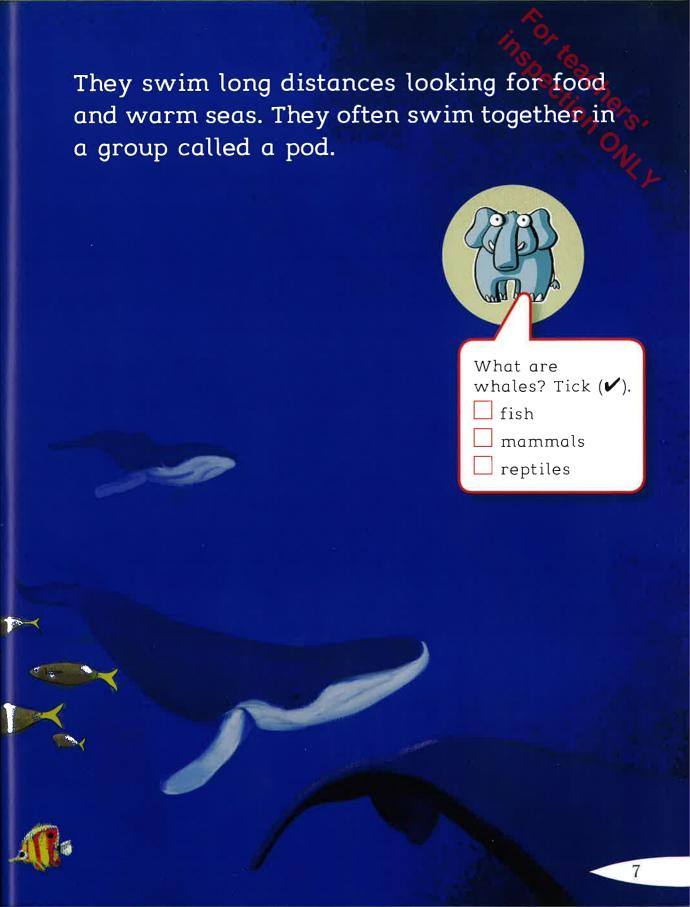


6 What sea animals are you afraid of? Tell a friend.

Are you afraid of jellyfish?

Yes, I am!



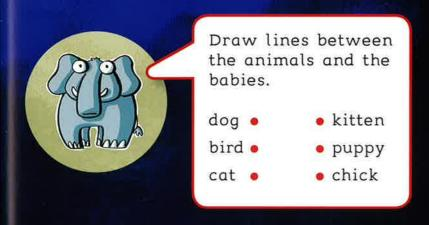




inspection only

Last week, there was an oil spill and a baby whale, or calf, nearly died. The water was dirty and he swam away from the other whales and got lost.

The calf tried to find his mother but he couldn't see anything. He was very tired so he let the water carry him. He was afraid.




inspection ONLY The next morning, the calf stranded on a beach in Didgery Bay. He couldn't breathe and he was too hot.



Look at the picture. Find

- a starfish
- a shell
- a crab
- some seaweed.



Play Station Project

Compass

Make a compass.

You need:


A sewing needle (7-8 cm long)

A small magnet

A piece of cork

A small glass

A pair of scissors (to cut the cork)



1 Move the magnet over the needle about 10 times. Always move it in the same direction. This way the needle becomes a magnet, too.




3 Ask an adult to push the needle through the cork. Stop when there is the same length of needle on each side.



2 Cut a small piece of cork.



4 Gently place the compass onto the water.

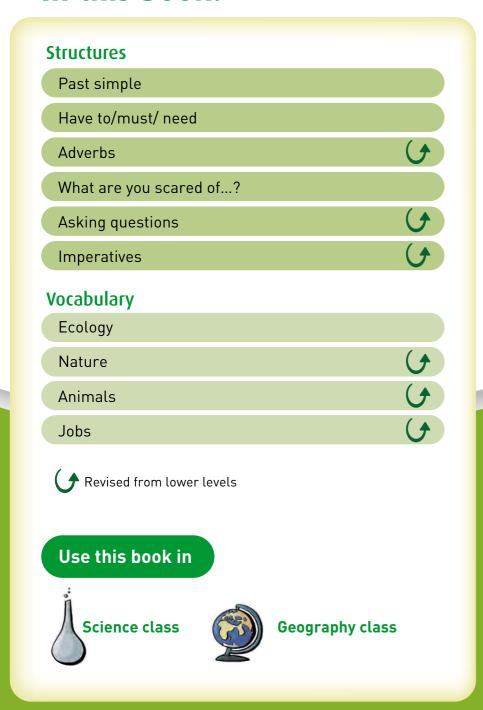


5 One end of the needle is pointing to the North Pole, the other end is pointing to the South Pole.



Go to www.helblingyoungreaders.com to download this page.

In this book:



Lost on the Coast

Rick & Steve Sampedro

A baby whale is stranded on a beach after an oil spill. It is hot and the whale can't breathe. Lots of people come to look but no-one knows what to do until Rawiri arrives. Rawiri has got a plan. Is his plan good enough to save the whale?



Helbling Young Readers is an exciting new series of graded readers for Primary Schools in 5 levels printed in an easy-to-read font.



Includes
CD-ROM/Audio CD with:

- audio book and activities
- language games
- karaoke chants
- story sequencing
- audio-visual dictionary

Recording in British English

Level	Cambridge Young Learners English	Trinity
a	Starters	1
Ь	Starters	1
С	Starters	1
e d	Movers	2
4733	Movers	2/3

www.helblingyoungreaders.com



